Use markers and paper to create a name tent for your organization (both sides please!)



WELCOME

UNM Evaluation Lab
2023 Summer Institute
WiFi is LoboGuest





WELCOME

UNM Evaluation Lab 2023 Summer Institute





Welcome!!

Family Promise of Albuquerque	Heading Home	HopeWorks	Kids Campus at Santa Fe Community College	Mandy's Farm	Meals on Wheels of Albuquerque	Navajo Epidemiology Center	New Mexico CASA Association
New Mexico Dental Association Foundation	New Mexico Dream Center	New Mexico Primary Care Association	Pajarito Environmental Education Center	Paso del Norte Children's Development Center	PB&J Family Services	Presbyterian Ear Institute	Pueblo of Jemez
Pueblo of Pojoaque Tewa Language Department	Ronald McDonald House Charities	Santa Fe Recovery Center	Storehouse New Mexico	The Community Pantry	The Memory Care Alliance	The Memory Care Alliance	Twirl
United Voices for Newcomer Rights	UNM HSC Office for Diversity Equity & Inclusion	UNM Pediatrics Adolescent Medicine	UNM STEM-H Center	Catholic Charities	City of Albuquerque	Ciudad Nueva	Ciudad Soil and Water Conservation District
			Cuidando Los Ninos	Explora			

Please make a name tent for your organization!



Use markers and paper to create a name tent for your organization

Name on both sides please!

Introductions









Audrey
UNM Evaluation Lab
Associate Director

Charla
UNM Eva Lab
Moderator

Ranjana
UNM Eval Lab
Moderator

Claudia
UNM Evaluation
Lab Director



Emma Logistics

Featured panelists

Audrey Cooper

Eval Lab Alum

Nancy Ryan

Casa de Peregrinos

Thank you!







Participants

Please scan this code and write one-word check-in on how you are feeling right now about evaluation.



Please share name, organization, town and the word you wrote!

What is evaluation?

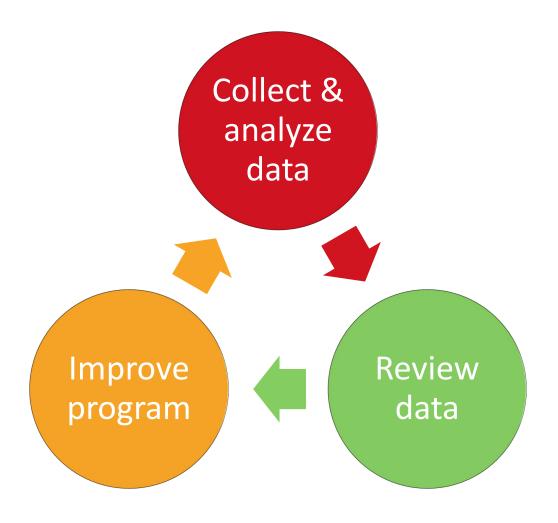
- Seeing
- Noting what is working and not working
- Adjusting our actions to make things work better

Natural evaluation

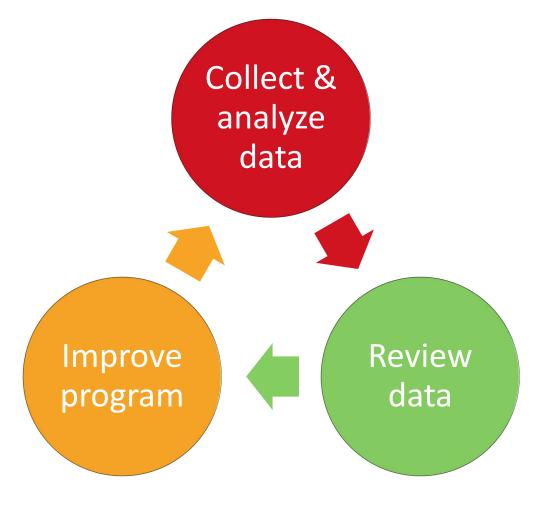
We are always seeing (collecting data), noting (reviewing data) and adjusting (program improvement)

Examples

- Modifying a recipe
- At work, you notice something didn't work as expected and you decide to try something different



Systematic evaluation: taking your natural evaluation process, making it intentional, and putting it on a schedule



- 1. Collect data at set times
- 2. Analyze data at set times
- 3. Review data in a meeting
- 4. Adjust program
- 5. Repeat

Evaluation Lab principles





- measuring what matters
 and everything can be measured
- embedded evaluation
 evaluation is part of the daily routine, and is used to achieve organization's
 mission
- participatory evaluation
 evaluation works best when lots of people representing lots of groups are
 involved: leadership, front-line staff, Board of Directors, participants (or former
 participants), community members

Evaluation as mission time

- Moving reflection work from meetings imposed by your evaluator to time imposed by you
 - Agenda item for staff and board meetings
 - Internal evaluation coordinator / evaluation team
- Making time for evaluation means your organization will be moving in the right direction
- Plus mission time brings joy



URGENT

NECESSITY

NOT URGENT

Covey Quadrants

Steven Covey 7 Habits of Highly Effective People Habit 3: "Put First Things First."

https://www.franklincovey.com/the-7-

Crises **Emergency meetings** Last-minute deadlines Pressing problems Unforeseen events

Q2 EFFECTIVENESS

Proactive work Important goals Creative thinking Planning and prevention Relationship building Learning and renewal Recreation

NOT IMPORTANT

MPORTANT

Q3 DISTRACTION

Needless interruptions Unnecessary reports Irrelevant meetings Other people's minor issues Unimportant email, tasks, phone calls, status posts, etc.

Trivial work Avoidance activities Excessive relaxation, television, gaming, Internet Time-wasters Gossip

2023 UNM Evaluation Lab Summer Institute

habits/habit-3.html

URGENT

Q1 NECESSITY

Crises
Emergency meetings
Last-minute deadlines
Pressing problems
Unforeseen events

Q2 EFFECTIVENESS

Proactive work
Important goals
Creative thinking
Planning and prevention
Relationship building
Learning and renewal
Recreation



Q3 DISTRACTION

Needless interruptions
Unnecessary reports
Irrelevant meetings
Other people's minor issues
Unimportant email,
tasks, phone calls, status
posts, etc.

Q4 WASTE

Trivial work
Avoidance activities
Excessive relaxation,
television, gaming,
Internet
Time-wasters
Gossip

The Evaluation Institute is serious mission **time**

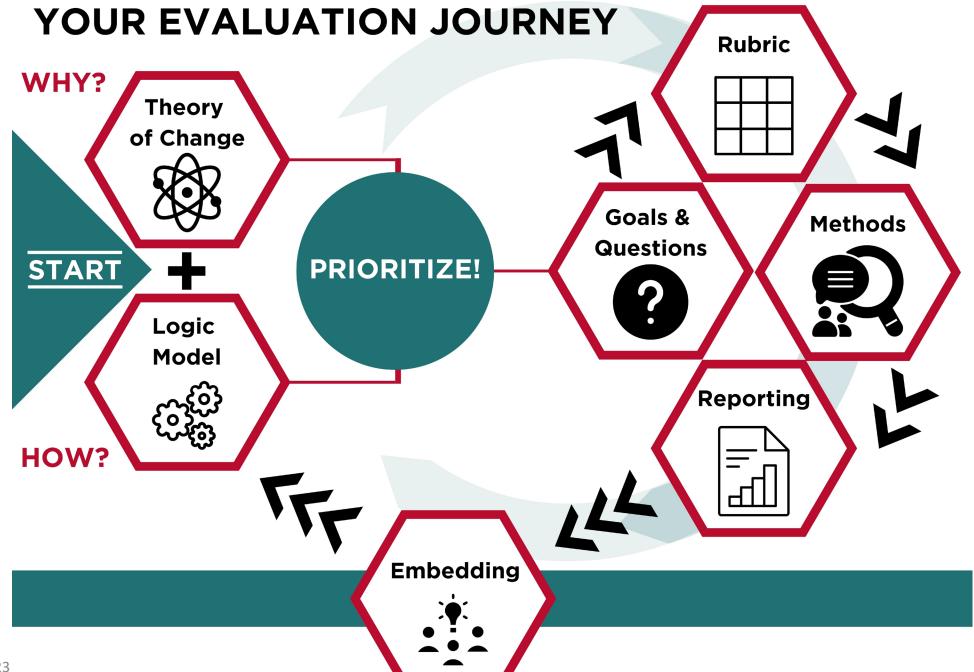
Our story

Thinking about evaluation as mission time changed everything

- We set up time one hour, every two weeks during spring.
 - Separate from regular meetings, but sometimes we use regular meetings for mission time.
- Used that time to set evaluation goals, review data, make decisions, and planning.

Build Your Own Evaluation Plan!

- By Friday, all organizations will have at least a draft of an Evaluation Plan.
- How?



Learning by doing: Your Evaluation Plan (YEP)

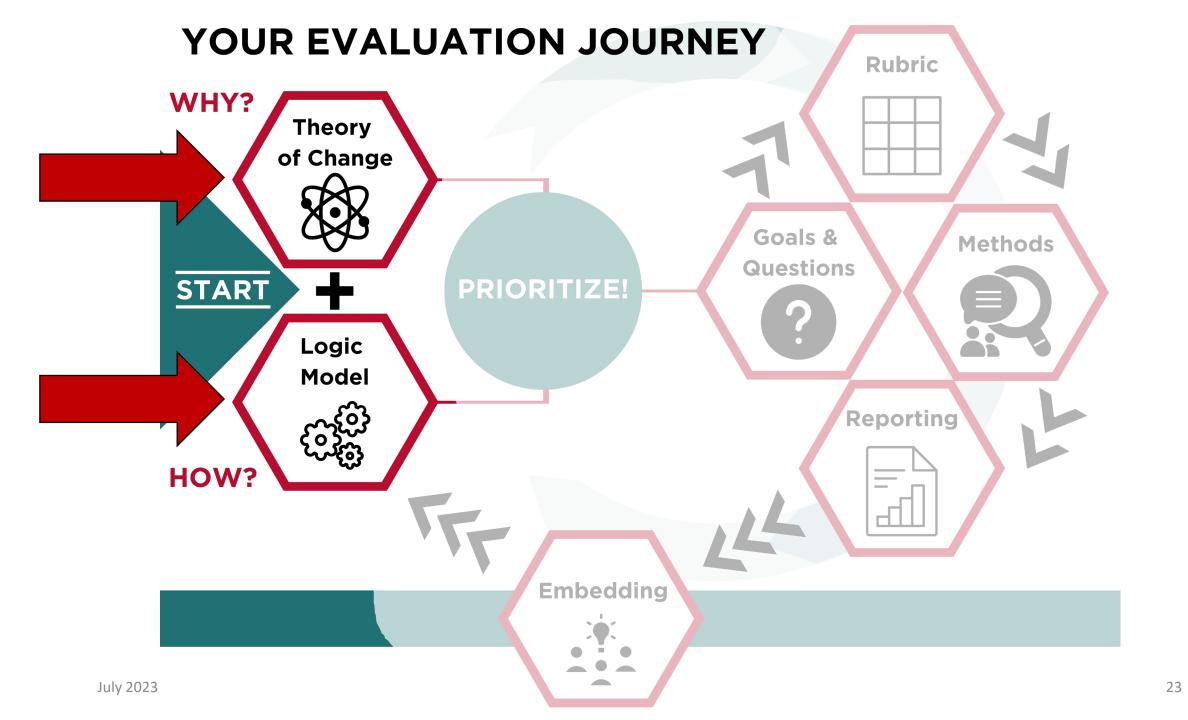
Classroom learning is ok, but where you really learn how to do stuff is when you try it yourself, and when you get ideas from other practitioners

Evaluation is lifeless until it is applied

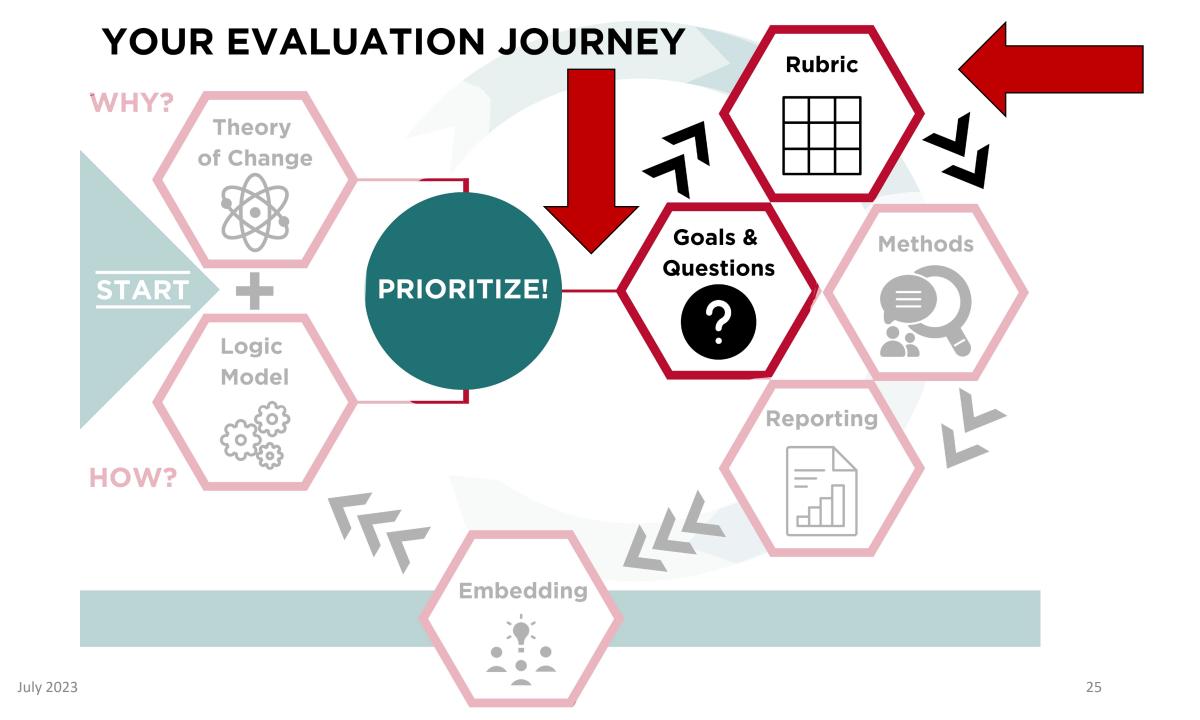
During the Summer Institute we will present an evaluation element and have you create it immediately

Your Evaluation Plan (YEP) activities

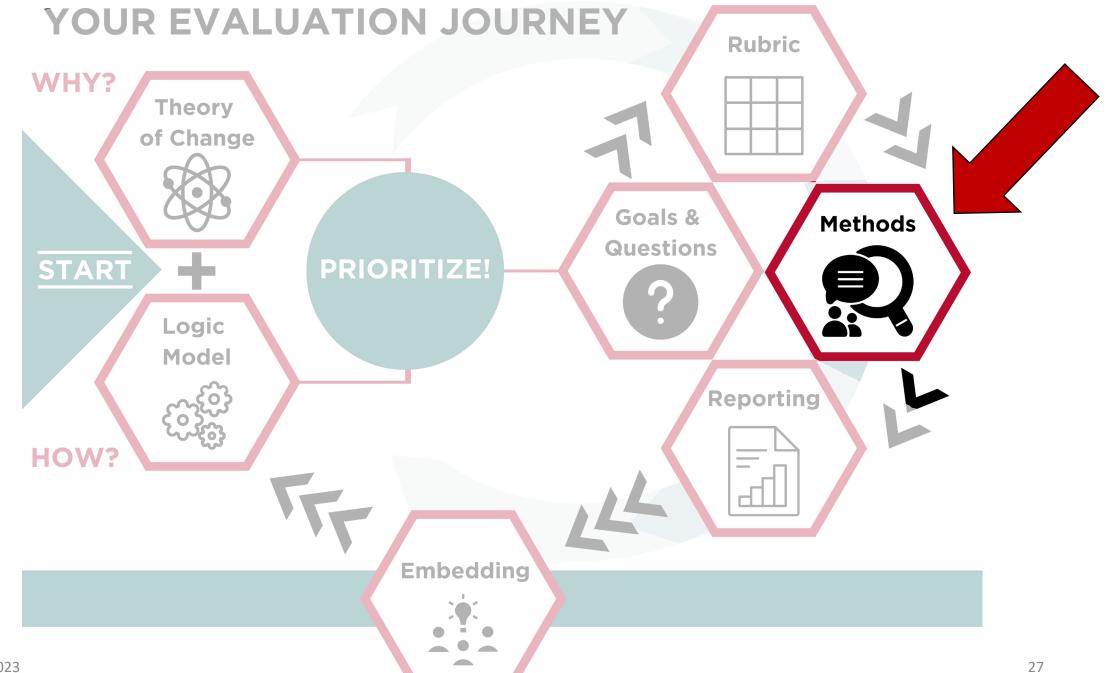
Day 1	Evaluation foundations	YEP #1 Logic model
		YEP #2 Theory of change



Day 1	Evaluation foundations	YEP #1	Logic model
		YEP #2	Theory of change
Day 2	Measuring what matters	at matters YEP #3 Rubrics	
		YEP #4	Evaluation questions

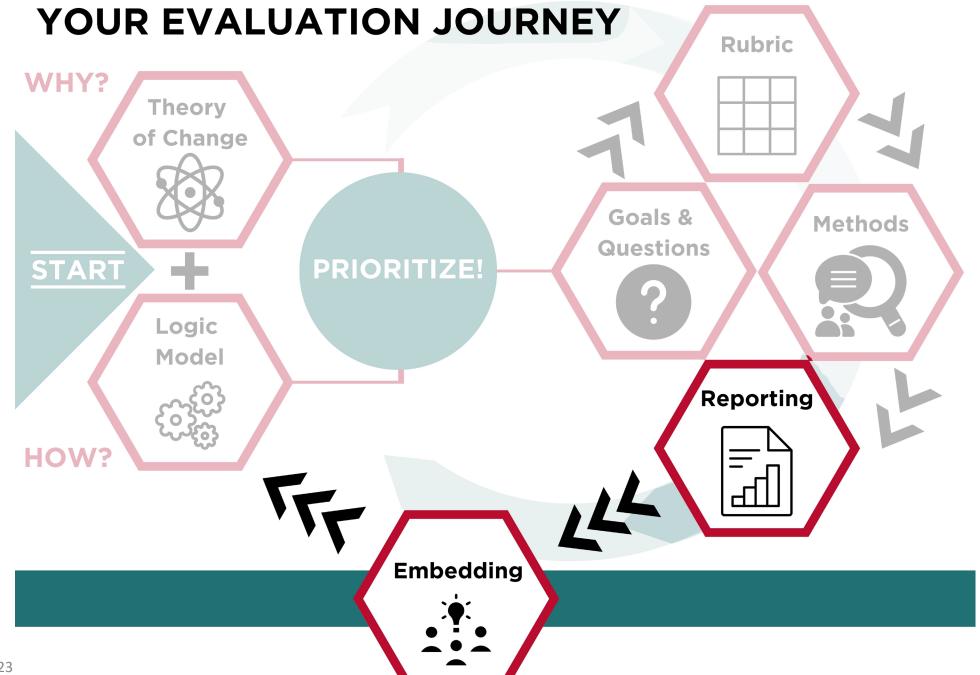


		YEP #6 Data tool development
Day 3	Collecting useful data	YEP #5 Data collection brainstorm
		YEP #4 Evaluation questions
Day 2	Measuring what matters	YEP #3 Rubrics
		YEP #2 Theory of change
Day 1	Evaluation foundations	YEP #1 Logic model



July 2023

		YEP #8	Your plan
Day 4	Embedding	YEP #7	Embedding in your org
		YEP #6	Data tool development
Day 3	Collecting useful data	YEP #5	Data collection brainstorm
		YEP #4	Evaluation questions
Day 2	Measuring what matters	YEP #3	Rubrics
		YEP #2	Theory of change
Day 1	Evaluation foundations	YEP #1	Logic model



Day 5	Presentations	
		YEP #8 Presenting your plan
Day 4	Embedding	YEP #7 Embedding in your org
		YEP #6 Data tool development
Day 3	Data	YEP #5 Data collection brainstorm
		YEP #4 Evaluation questions
Day 2	Measuring what matters	YEP #3 Rubrics
		YEP #2 Theory of change
Day 1	Evaluation foundations	YEP #1 Logic model

Presentations: Your plan

- Mission time plan
- Evaluation goal or question(s)
- Data collection method(s)
- Timeline

Creating a Learning Community

Learning by sharing

A Learning Community is a way to share practitioner knowledge How our Learning Community will work

During Summer Institute:

- Share evaluation products in small groups, then a few will volunteer to share with entire group
- We will ask for a volunteer from each table in rotation
- 8 Learning Community sessions

After Summer Institute:

- Project ECHO Learning Community
- Monthly sessions
- Continued training and sharing

Evaluation Lab ECHO Online Learning Community 3rd Tuesdays, 9-10:30am



Everybody learning, everybody teaching

- Organizations share evaluation work in progress, get peer feedback
- Didactics on a variety of evaluation topics
- Sessions are recorded

Collaboration agreement

We'll review on Thursday

The Summer Institute

Logistics - physical

- Rest rooms
- Water and coffee
- Eating

Logistics - learning

- Binder
- Readings
 - Russ-Eft & Preskill: Evaluation in Organizations
 - Grant: The Social Profit Handbook
- Electronic resources



<u>http://evallab.unm.edu</u> → Learning Center → Summer Institute Materials

Readings are in password-protected directory



Questions?

Up next:

• LOGIC MODELS