Day 3: COLLECTING USEFUL DATA

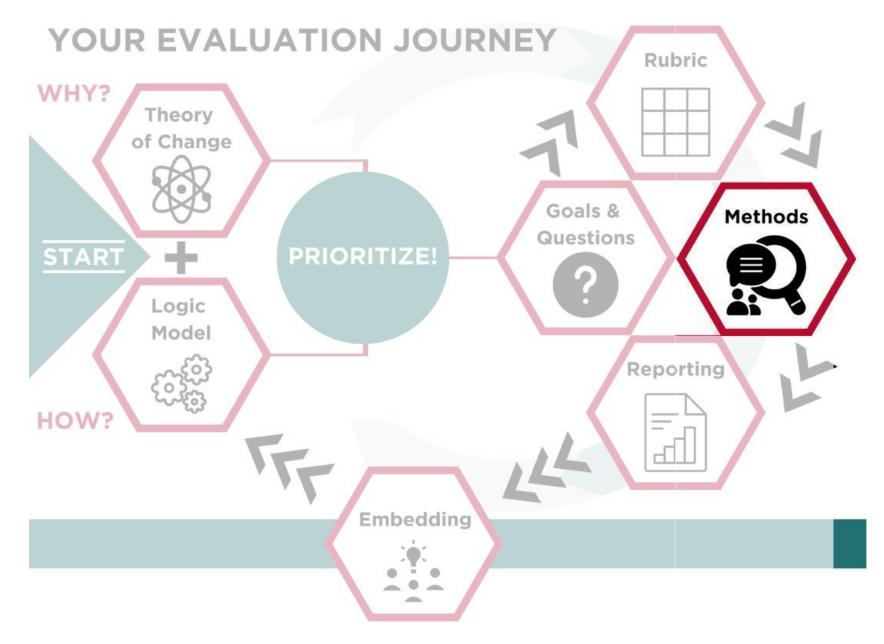
UNM Evaluation Lab
2023 Summer Institute
26 July 2023





Today:

- Brainstorm what information you need to answer each evaluation question
- Understand common uses of qualitative and quantitative data and the value of each
- Identify who has the best information to answer each evaluation question
- Choose the data sources.



Evaluation questions drive the data collection method

Why do clients leave mid treatment?

How do clients perceive quality of services received?

How did the program help teachers plan, develop and implement a STEM-based art program?

Do clients' skills increase upon receiving education?

Seeing Data = What you sense, feel, know Collect & Attributes, observable or not analyze Admin records data Emails, letters, and journals Review **Improve** Noting data program Adjusting

Quantitative and Qualitative Data Guidelines

Use Quantitative Data if...

The answer to your evaluation question is

yes/no, a score on an assessment or rubric? (yes or no, to what degree? how much?)

- You want to collect from everyone (or from a representative sample)
- Relatively easy to collect and analyze
- You can only measure what you ask

Use Qualitative Data if...

• The answer to your evaluation question requires an explanation

(why?), process (how?) or experience (what)? Do you need examples and stories?

- This is *qual*itative data
- You want to collect from respondents' point of view
- Time consuming to analyze
- Provides a picture of how things are happening and why.

Quantitative and qualitative data work best together

- Quantitative outcomes make more sense when we understand the how and why that qualitative data provides
- Great qualitative outcomes get more traction with readers* when the quantitative data supports them
- You can use one to inform or elaborate the other
- Using both is a good long term strategy to evaluation

Tip: Ok to just use one if you are just getting started!

* Your staff, board, clients, and/or funding agencies

Who can answer your evaluation questions?

Program participants

Staff

Board members

Partners

Funders

Other organizations

Community members

School District

NM State Agencies (CYFD, courts, Workforce Solutions)

Begin organizing what you have so far!

Evaluation question	What information do you need to answer the question?	Who has this info?		
Are parents gaining new skills	Assessment of skills rents gaining new skills			
and knowledge?	Parent's behavior with child	Parents, staff		
Is there an improved child- parent bond?	Parent's behavior with child, child's reaction to parent.	Parents, staff, pre-K teachers		

You can collect data from:

Surveys: individual responses to written questions

- Choice among pre-determined answers
- Open-ended responses

Focus groups: participant interacts with others in conversations and other open-ended data collection activities

Interviews: one-on-one guided conversation

Letters, reflections, drawings: individual self-expression

And also from...

Administrative records

- Demographics Outputs: attendance, total time in program, completion
- Outcomes: housing, employment, graduation, college enrollment, progress on goals.

Assessments and tests

Outcomes: skills, knowledge, behavior

Student portfolio

- Outputs: projects
- Outcomes: knowledge and skills

What kind of information is it?



Data collection methods	Quantitative "n"	Qualitative "q"
Administrative records / client files	√	√
Clinical assessments, tests already being used	✓	
Elicit letters and drawings from participants		✓
Surveys	✓	√
Interviews & focus groups		✓

Timing for data collection

Retrospective

End of program



Beginning

Timing for data collection

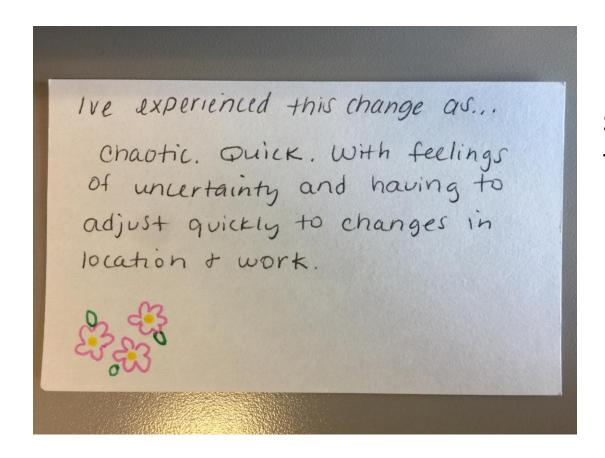
Retrospective – Look back in time \rightarrow after the fact.

Example:

How would you rate your experience shopping with us?

What advice would you give future Summer Institute participants?

Retrospective - Qualitative



Evaluation question: How has the staff experienced rapid changes in their workplace?

Retrospective: Quantitative

UNM Evaluation Lab Assessment of Evaluation Competencies

Utilizing the following scale, please select the rating that best fits your level of competence **Before Fellowship** and **Now** for each item listed.

0 = I don't know what that is

1 = Do not feel comfortable doing

2 = Can do with a lot of guidance

3 = Can do with light supervision

4 = Can do on my own

5 = Can teach someone else to do it

	Before Fellowship		Competency			Now								
	Quantitative data collection, management and analysis													
Ì	0 1 2 3 4 5		1.	Finding standardized scales	0	1	2	3	4	5				
	0 1 2 3 4 5 2. Pro		2.	Protocol development	0	1	2	3	4	5				
	0 1 2 3 4 5 3. Writing summaries of quantitative data findings		0	1	2	3	4	5						
23 [0	1	2	3	4	5	4.	Database development023 Summer Institute	0	1	2	3	4	5
0 1 2 3 4 5 5 Data entry		5	Data entry	0	1	2	3	4	5					

7/26/2023

Timing for data collection

Pre-post

Beginning



End of program



Timing for data collection

Pre-post*: Asking questions before and after the program (sometimes during!)

^{*} AKA longitudinal

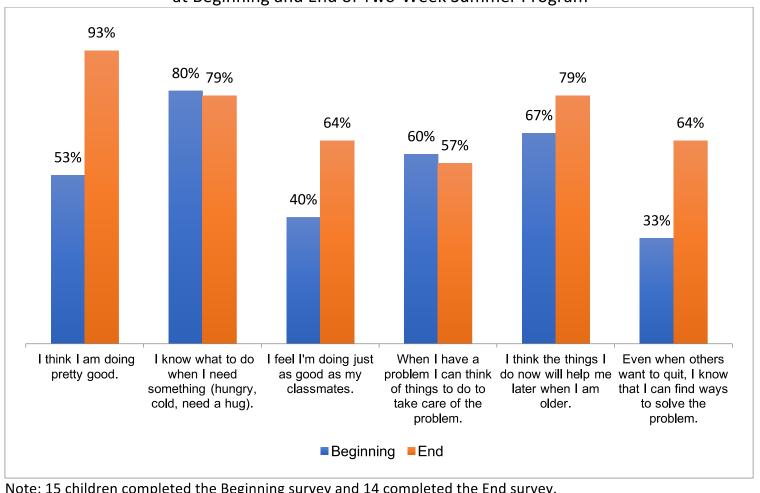
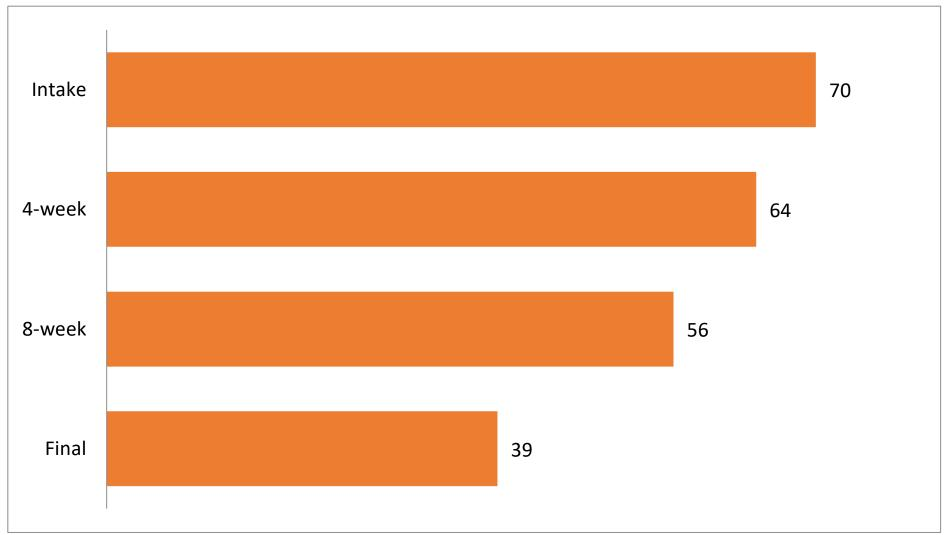


Figure 5. Percent of Children Who Agreed with Each Statement at Beginning and End of Two-Week Summer Program

Note: 15 children completed the Beginning survey and 14 completed the End survey.

Source: Binder, Melissa. 2014. Evaluation of the Taos Health Systems Peñasco Community Health Kids FIRST Initiative.

Figure 3. Parental Stress Index Surveys Show Parents' Stress Level Percentiles Declined Over Time in the Family Program



Note: Data represent 120 survey responses for 30 unique participants. Data are from mid-2010's to 2017.

Evaluation Lab 2023 Summer Institute

From evaluation questions to data collection

Brainstorm data collection options

Evaluation Question- What do you want to know?	What information do I need?	Who has the information?	Options for data collection (e.g., Focus group, interview, survey, admin data, timing)
Are parents gaining new skills and knowledge?	Assessment of skills	Parents	Survey on Parenting – Protective Factors Survey Pre-post
Are parents using new skills in an effective way?	Parent's behavior with child	Parents Staff	Retrospective question in survey, focus group or interview—ask for examples. Staff observations. Before and after drawing.
Is there an improved child-parent bond?	Parent's behavior with child, child's reaction to parent.	Parents, staff, teachers	Retrospective Collect family drawings from child at start and end of program Teacher observations

Planning data collection

Data Collection Tool	Who	When & How
AAPI & Protective Factors Survey	Case manager	Enrollment and discharge meeting, enter directly into data base
Focus groups (include before and after drawing)	Evaluation coordinator	Week 15 of 16-week program. Provide \$20 gift card?
Staff observations (forms and notes)	Home visitors	Comment on parent-child interaction, provide an example
Child drawing	Children's group	Week 1 or 2 and again Week 15 or 16
Teacher observation	Kindergarten teacher	Find or develop tool for child attachment. But first, establish relationship with teachers

Questions?

Now you try!

Evaluation Question- What do you want to know? Write your question here. If your question is still broad, fell free to split it by row.	What information do you need? Be very specific here!	Who has the information? Staff, clients, board, partners!	Options for data collection (e.g., Focus group, interview, survey, admin data)	Design: Pre-post, one-time, retrospective

Day 3: COLLECTING USEFUL DATA Wednesday, July 26, 2023							
Start	-	End	Topic	Content	Facilitator	Readings	
8:30	-	9:00	Breakfast				
9:00	-	9:30	Qualitative and Quantitative Data and your Evaluation	What information do you need to answer your evaluation questions, who has this information, and how can you collect it? The value of qualitative and quantitative information. Decision matrix for whether a survey is the right tool.	Claudia	EIO CH 6 - Selecting an Evaluation Design* CH 7 - Data Collection Methods CH 8 - Archival Data	
9:30	-	10:15	Your Evaluation Plan (YEP #5)	Data collection ideas			
10:15	-	10:25	BREAK				
10:25	-	11:10	Learning Community #5	Sharing data collection ideas	Claudia		
11:10	_	12:00	Do's and Don'ts: Surveys, Focus Groups, Interviews	Guidelines for creating a survey or focus group/interview.	Claudia & Charla	EIO CH 10 - Surveys & Questionnaires* CH 11 - Individual and Focus Groups Interviews*	
12:00	-	1:00	LUNCH				